# Helping your child with Literacy and Numeracy

WAMBERAL PS

## Literacy

Literacy is the ability to understand and evaluate meaning through reading and writing, listening and speaking, viewing and representing.

(NSW Literacy K-12 Policy 2007)

Literacy as an essential skill for students in becoming successful learners and as a foundation for success in all learning areas.

(Melbourne Declaration on Educational Goals for Young Australians, 2008)


### Numeracy

To be numerate is to use mathematical ideas effectively to participate in daily life and make sense of the world. It incorporates the use of ... concepts and skills in a variety of contexts and ... situations."

(NSW K-12 Numeracy Policy)



## Literacy and Numeracy and KLAs



Literacy and Numeracy

## Assessing Literacy and Numeracy



## School programs – L3


- Language, Learning and Literacy (L3) is a research-based program for kindergarten students, targeting reading and writing.
- Students receive explicit instruction in reading and writing strategies in small groups in a daily literacy lesson. Students then rotate to independent or group tasks.
- Teachers of L3 complete 2 years of professional learning including workshops, demonstration lessons, supervised practice and on-the-job support





## School programs – Home Reading

- School based program
- Ideally, texts should be 'familiar'
- Provides opportunities for students to read daily
- Aim practice
- Aim independence
- Books should be EASY (95%+ accuracy)
- Books can be read multiple times



## Reading Levels

Classroom Teaching

## Instructional

Reading Level 90-95% accuracy

#### Independent Reading Level 95- 100% accuracy

Home Reading

## How do children learn to read?



- The story
- Background knowledge
- Pictures
- Diagrams

#### Structure

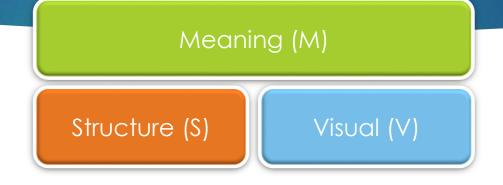
- Language structures
- Common phrases
- Grammatical patterns

#### Visual

- Letters
- Words

Which one drives the reading?

## How do children learn to read?



- Aim a **balanced** cueing system
- Young children bring M and S, teachers introduce V.
- Challenge is to keep meaning at the forefront.

#### Please do not

- Cover pictures
- ▶ Have children sound words out. Use beginning sound/s only and encourage rereading.

## Can you read this?

Aoccdrnig to a rscheearch at Cmabrigde Uinervtisy, it deosn't mttaer in waht oredr the Itteers in a wrod are, the olny iprmoetnt tihng is taht the frist and Isat Itteer be at the rghit pclae. The rset can be a toatl mses and you can sitll raed it wouthit porbelm. Tihs is bcuseae the huamn mnid deos not raed ervey Iteter by istlef, but the wrod as a wlohe.

## Helping your child with reading



#### Home Reading Tips Orientation to Text

#### Orientation

- Give a brief overview of text activate background knowledge (meaning).
- Allow child to look through book before reading to you (meaning)
- Practise any difficult or unfamiliar phrases (structure).
- Point out difficult or unfamiliar vocabulary especially names (visual)

### Home Reading Tips Pause, Prompt, Praise

#### Pause

It is essential that children 'notice' their errors

#### Prompt

Did that make sense? (meaning) Did that sound right? (structure) Did that look right? (visual)

#### Praise

After the reading, "I liked the way you noticed . . . "

# Home Reading Tips

#### Fluency

Reading should sound like talking (never accept robot reading) "Read that again and make it sound like talking"

Keep the reading flowing - ignore minor errors

#### If they get stuck

Pause, Prompt, Praise

#### ► TELL

## Home Reading Tips

#### Accuracy

- Remember 95%
- Keep the reading flowing ignore minor errors

#### If they get stuck

- Encourage rereading and looking at the picture (regather meaning)
- "Look at the first sound and think about what would make sense" (M+S+V)
- After reading go back "You said 'the dog'. Were you right?"

## General activities

- Model reading for pleasure
- Tell and re-tell stories of all kinds including favourite stories, fairy tales, movie plots, local news items and family history.
- Play games such as "I spy...".
- Ask your child to read out simple recipes while you cook together
- Read comics, magazines, short stories, poems and rhymes, including nursery rhymes
- Do crosswords & other word puzzles together



## General activities

- Read the TV guide before watching a program
- Look at letterbox leaflets together
- Read directions and signs when driving and shopping
- Read and write notes and letters to family members
- Play board games together and read the rules
- Provide plastic letters, crayons, pencils, pens and writing paper

108	Today	3.00pm	3.30pm	4.00pm 💦
-	TV1	Eastenders	and the second se	Emmerdale
103	UKTV	Will & Grace		/ Bal
105	ARENA	Antiques Roa	adshow	5th G.
108	FOX8	The Simpsons		Lost
112	FOX Classics	Gunsmoke	The Walton:	s The Gol
113	Comedy	The Jetsons	ons The Flintstones	
114	W	Magicia	Balle Bella	
115	Bio.	Jane Fonda	/ Movies 10	01 Inside
116	Hallmark	Love's Long Journey Baby F		Baby Fo
117	Food	Taste Take O	ff Huey's Co	oking Advent
-	Page Up 🛛 🔘 Pag	e Down 😑 🕂	24 Hours	-24 Hours
Pres	ss SELECT to view,	(B) to record,	for info	FOXTEL

## More specific activities

- Playdough (letters/words)
- Magnetic letters (letters/words)
- Concentration (letters/words)
- Beat the Clock (letters/words)
- Snap (letters/words)





- Magazines identify and cut out letters/words
- Bingo (letters/words)
- Picture/Letter Dominoes
- Word chains





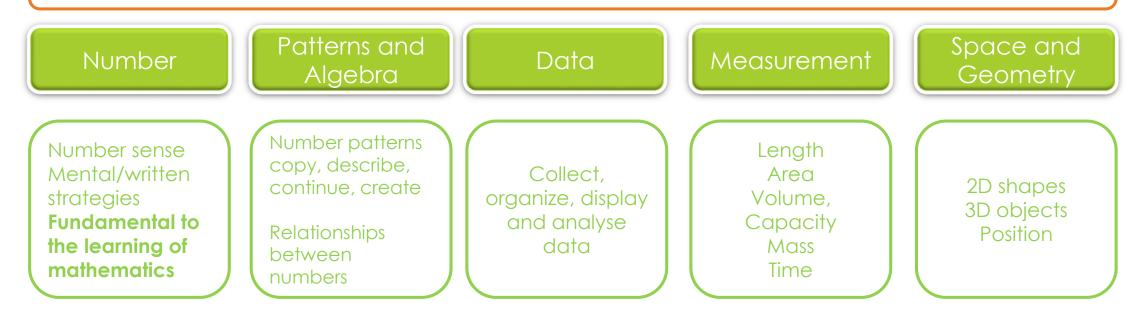
## Helping your child with numeracy



## How Maths is taught

Working Mathematically

Students are taught to ask questions, solve problems and justify solutions



## General numeracy activities

- Count with 1:1 correspondence during everyday activities e.g. pegs/washing, buttons/getting dressed, setting the table.
- Encourage numeral recognition in the environment.
- Play games such as Dominoes, Snakes and ladders, card games or board games involving a die with dot patterns. This will help your child to recognise patterns and count.
- Identify shapes in the environment (use appropriate names)
- Use a handprint/footprint to cover spaces








## General numeracy activities

- Involve children in everyday mathematics
  - cooking (measurement)
  - shopping (number, money)
  - sport (fractions, number patterns)
- Graph your child's height over time
- Play position games e.g. Simon Says/ Twister (prepositional language)
- Discuss problem solving strategies
- Model problematic knowledge



### Handout





## Further information



http://shop.nesa.nsw.edu.au

## Some final thoughts

Pause, Prompt, Praise

Be confident and positive



Raise any concerns with the teacher